ENETS CoE Application

Requirements Catalogue Vers 10.0



Screen- shots of the e-forms including "mouse – over – instructions" as of 01.11.2022

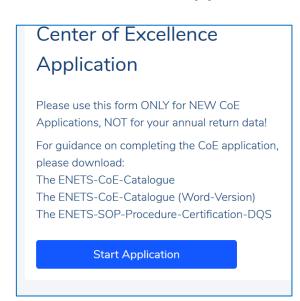
Log- In / Identification and contact details

After Log-in into MyENETS





→ select CoE- application on your dashboard and click on ,Start Application .

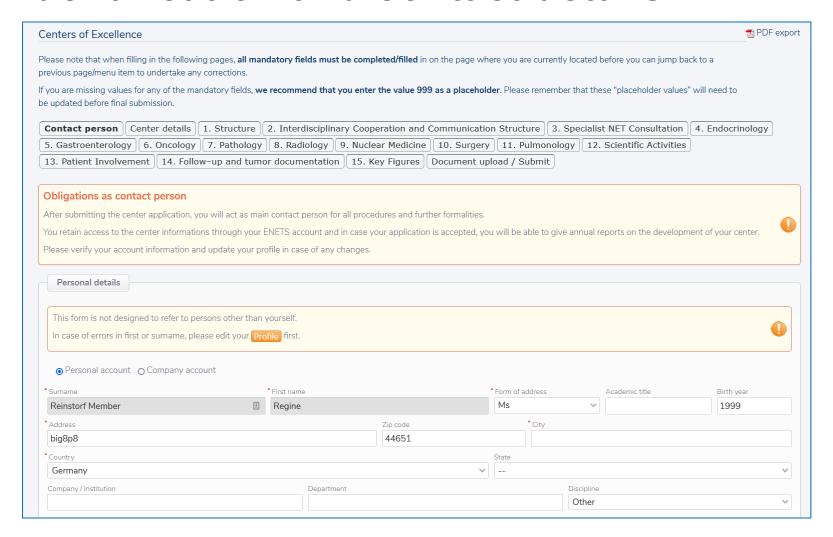


The CoE section will open.

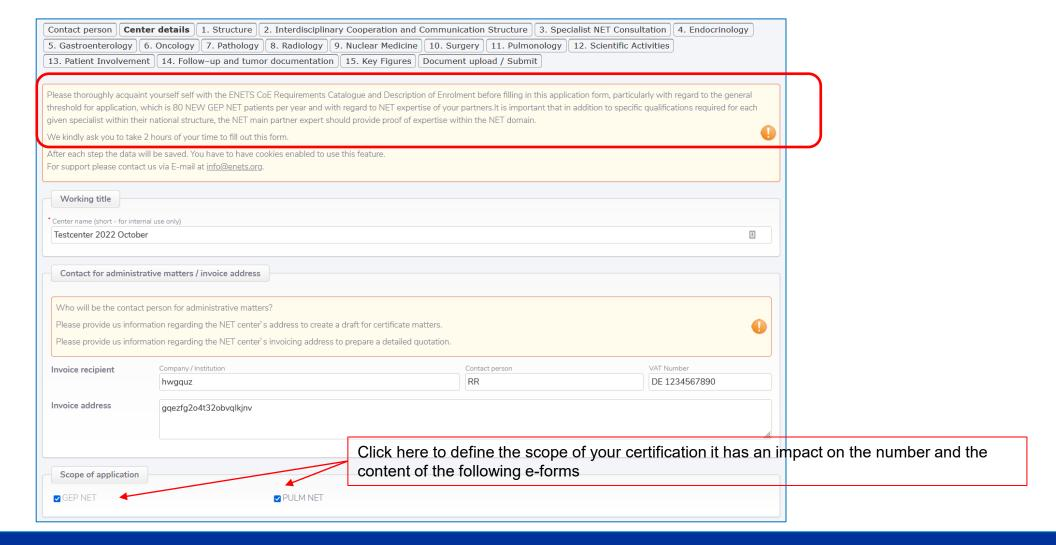
The application will follow the structure of the requirements catalogue.

Explanations or background information (as described in the requirements) is provided in each e-Form as "mouse-over" text.

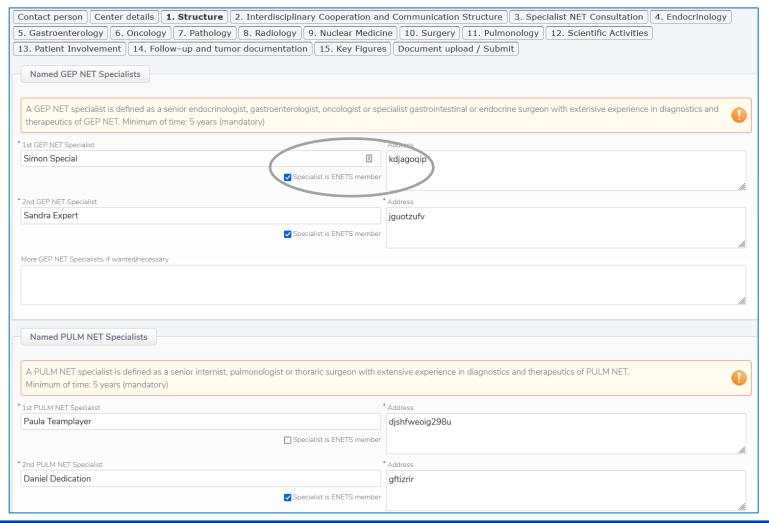
Identification and contact details



Identification and center details



1. Structure (Chapter 1 Requirements catalogue)

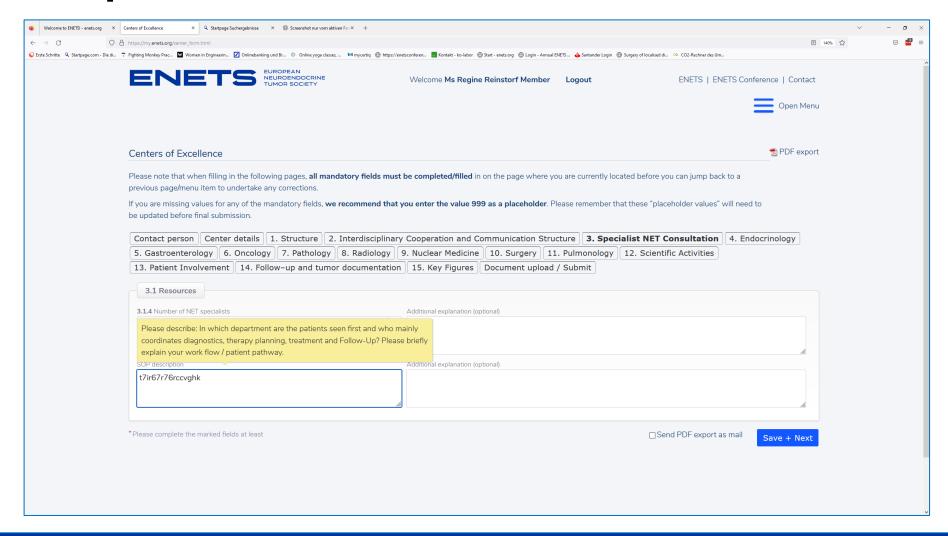


2. Interdisciplinary Cooperation and Communication

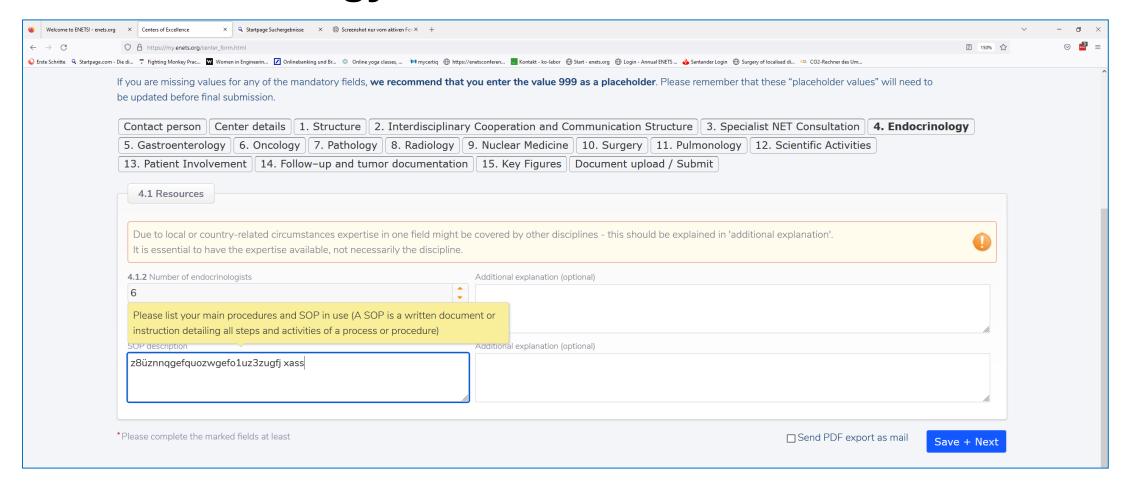
Structure

you are missing values for any of the mandatory fie updated before final submission.						
Contact person Center details 1. Structu	re 2. Interdiscipl	inary Cooperation an	d Communicatio	on Structure	3. Specialist NET Consulta	ation 4. Endocrinology
5. Gastroenterology 6. Oncology 7. Path	ology 8. Radiology	9. Nuclear Medicine	10. Surgery 1	1. Pulmonology	12. Scientific Activities	13. Patient Involvement
14. Follow-up and tumor documentation 1	5. Key Figures Doo	cument upload / Submit				
2.1. NET Tumor Board / Multidisciplinary Dec	ision Making Team (M	DT)				
the NET MDT Pulmonary NET patients are either specialists attending. The center is to quarantee:						Tumor Board with NET
specialists attending. The center is to guarantee						0
A certified center needs structured interdisciplina	ary decision-making. Pl	ease explain the structure	of your MDT/MDTs	in the text box.		
	ary decision-making. Pl	ease explain the structure Additional explanation (o	A .	in the text box.		
2.1.1 Participants	ary decision-making. Pl		A .	in the text box.		
2.1.1 Participants	ary decision-making. Pl		A .	in the text box.		
2.1.1 Participants ☑ Internist NET specialist	ary decision-making. Pl		A .	in the text box.		
2.1.1 Participants✓ Internist NET specialist✓ Surgeon	ary decision-making. Pl		A .	in the text box.		
2.1.1 Participants Internist NET specialist Surgeon Oncologist Pathologist	ary decision-making. Pl		A .	in the text box.		
2.1.1 Participants Internist NET specialist Surgeon Oncologist Pathologist	ary decision-making. Pl		A .	in the text box.		
2.1.1 Participants Internist NET specialist Surgeon Oncologist Pathologist Nuclear Medicine Specialists	ary decision-making. Pl		A .	in the text box.		
2.1.1 Participants Internist NET specialist Surgeon Oncologist Pathologist Nuclear Medicine Specialists Radiologist	ary decision-making. Pl		A .	in the text box.		
2.1.1 Participants Internist NET specialist Surgeon Oncologist Pathologist Nuclear Medicine Specialists Radiologist Endocrinologist Gastroenterologist Thoracic surgeon	ary decision-making. Pl		A .	in the text box.		
2.1.1 Participants Internist NET specialist Surgeon Oncologist Pathologist Nuclear Medicine Specialists Radiologist Endocrinologist Gastroenterologist Thoracic surgeon	ary decision-making. Pl		A .	in the text box.		fie.
2.1.1 Participants Internist NET specialist Surgeon Oncologist Pathologist Nuclear Medicine Specialists Radiologist Endocrinologist Gastroenterologist Thoracic surgeon Pulmonologist	ary decision-making. Pl		ptional)	in the text box.		fis.
2.1.1 Participants Internist NET specialist Surgeon Oncologist Pathologist Nuclear Medicine Specialists Radiologist Endocrinologist Gastroenterologist	ary decision-making. Pl	Additional explanation (o	ptional)	in the text box.		fie.
2.1.1 Participants Internist NET specialist Surgeon Oncologist Pathologist Nuclear Medicine Specialists Radiologist Endocrinologist Gastroenterologist Thoracic surgeon Pulmonologist 2.1.2.5 Frequency of Tumorboard meetings	ary decision-making. Pl	Additional explanation (o	ptional)	in the text box.		ft.
2.1.1 Participants Internist NET specialist Surgeon Oncologist Pathologist Nuclear Medicine Specialists Radiologist Endocrinologist Gastroenterologist Thoracic surgeon Pulmonologist 2.1.2.5 Frequency of Tumorboard meetings onne	ary decision-making. Pl	Additional explanation (o	ptional)	in the text box.		fit.

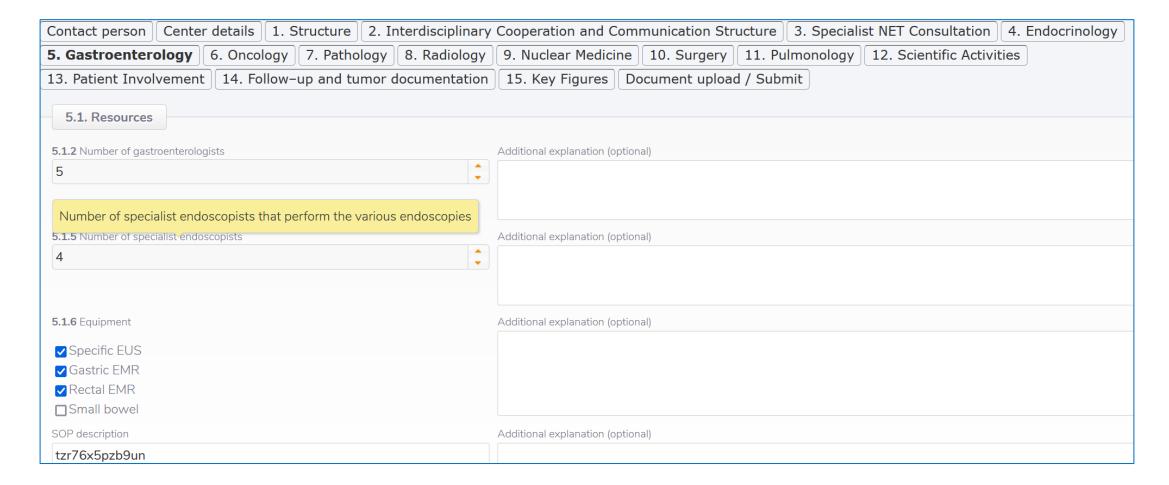
3. Specialist NET Consultation



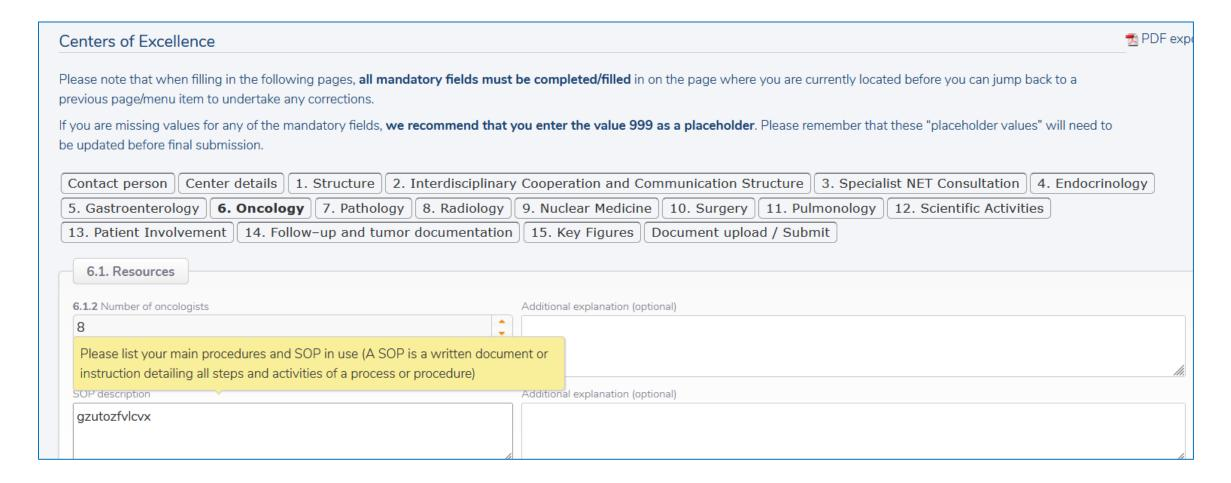
4. Endocrinology



5. Gastroenterology



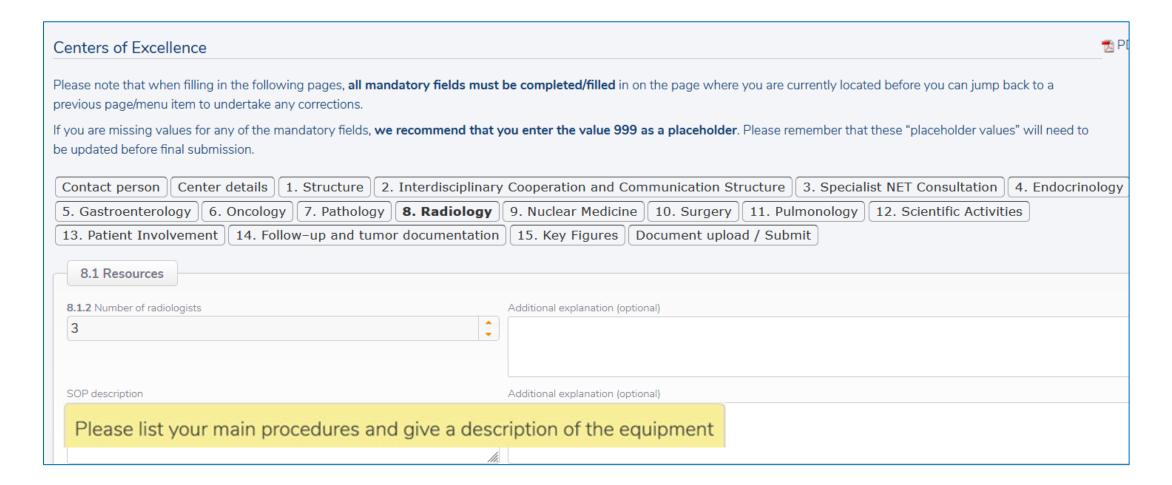
6. Oncology



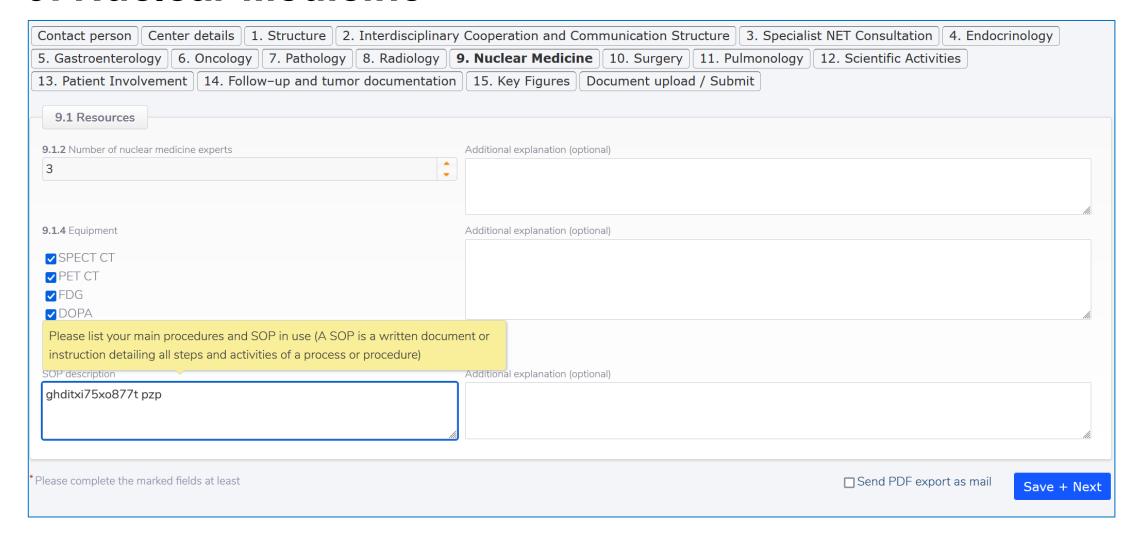
7. Pathology

Please note that when filling in the following pages, all mandatory fields must be completed/filled in on the page where you are currently located before you can jump back to a previous page/menu item to undertake any corrections.	
If you are missing values for any of the mandatory fields, we recommend that you enter the value 999 as a placeholder. Please remember that these "placeholder values" will need to	
be updated before final submission.	
Contact person Center details 1. Structure 2. Interdisciplinary Cooperation and Communication Structure 3. Specialist NET Consultation 4. Endocrinology	
5. Gastroenterology 6. Oncology 7. Pathology 8. Radiology 9. Nuclear Medicine 10. Surgery 11. Pulmonology 12. Scientific Activities	
13. Patient Involvement 14. Follow-up and tumor documentation 15. Key Figures Document upload / Submit	
How many pathologists dedicated to GEP NET are in charge?	
7.3.1 Number of pathologists Additional explanation (optional)	
How many pathologists who are experts in PULM NET?	<u>In</u>
7.3.6 Number of pathologists in PUI M	
2	
Please list your main procedures and give a description of the equipment	fit.
SOP description An (optional)	
iuvtdrsutgjv	
*Please complete the marked fields at least	+ Next

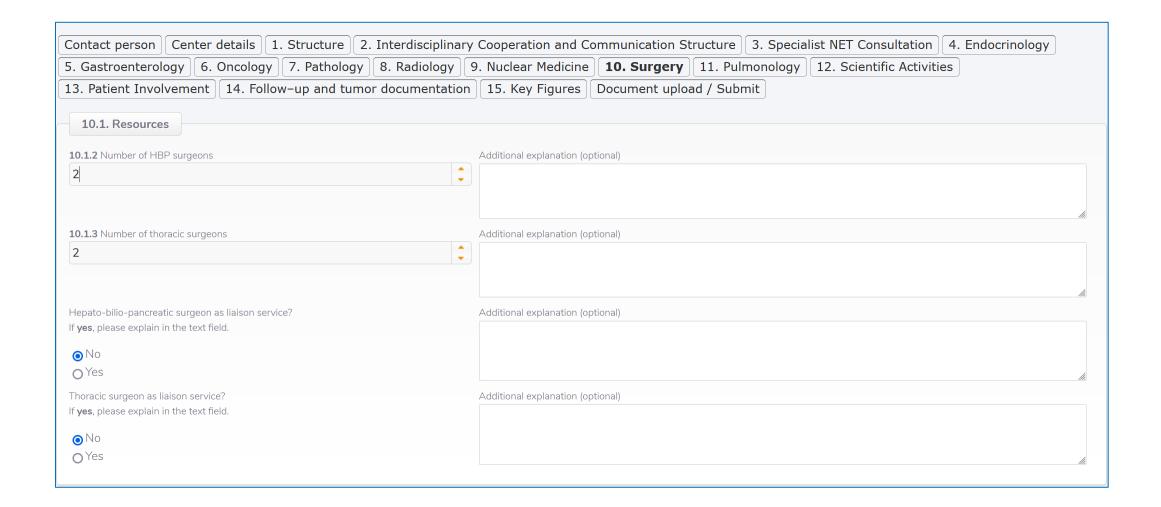
8. Radiology



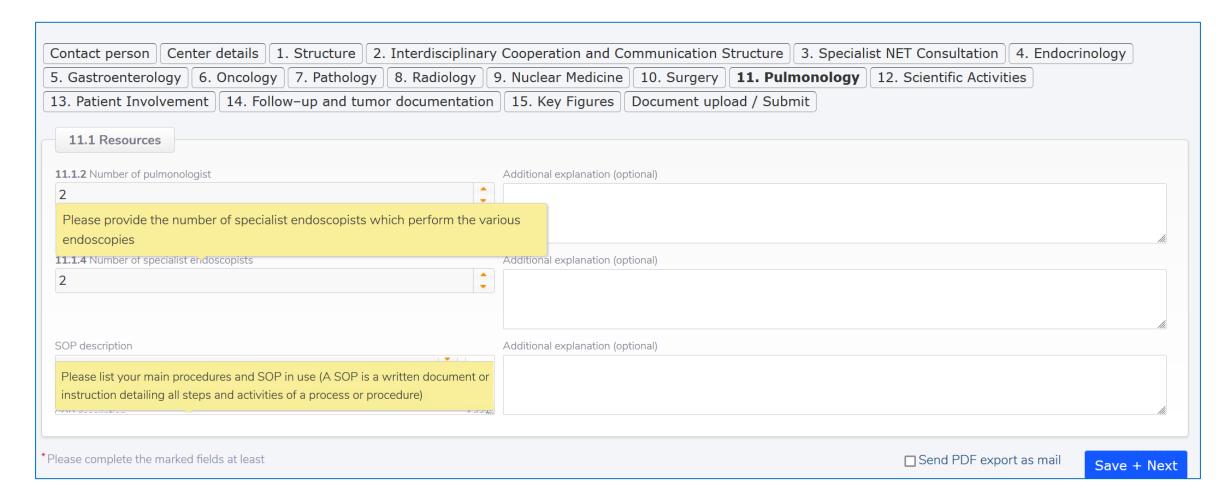
9. Nuclear Medicine



10. Surgery (no mouse - over- explanations in this template)



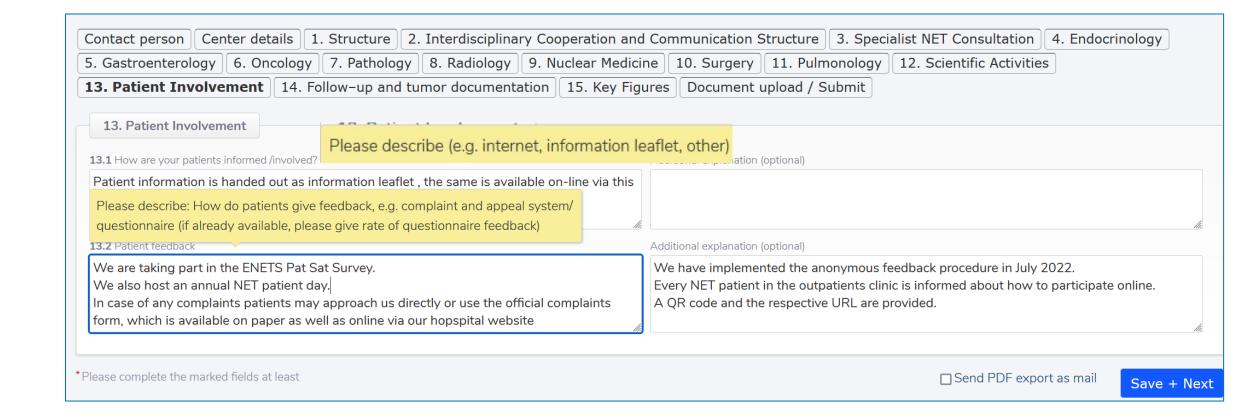
11. Pulmonology



12. Scientific Activities (no mouse - over- explanations in this template)

Please note that when filling in the following pages, all mandatory fields must previous page/menu item to undertake any corrections.	st be completed/filled in on the page where you are currently located before you can jump back to a					
If you are missing values for any of the mandatory fields, we recommend that you enter the value 999 as a placeholder. Please remember that these "placeholder values" will need to						
be updated before final submission.						
Contact person Center details 1. Structure 2. Interdisciplinary	ry Cooperation and Communication Structure 3. Specialist NET Consultation 4. Endocrinology					
5. Gastroenterology 6. Oncology 7. Pathology 8. Radiology	9. Nuclear Medicine 10. Surgery 11. Pulmonology 12. Scientific Activities					
13. Patient Involvement 14. Follow-up and tumor documentation 15. Key Figures Document upload / Submit						
12.1 NET Research Group 12.1.1 Dedicated NET research group	Additional explanation (optional)					
(If yes, please describe)	wtuwnu					
○ No						
6 103						
*Please complete the marked fields at least	☐ Send PDF export as mail Save + Next					

12. Patient Involvement

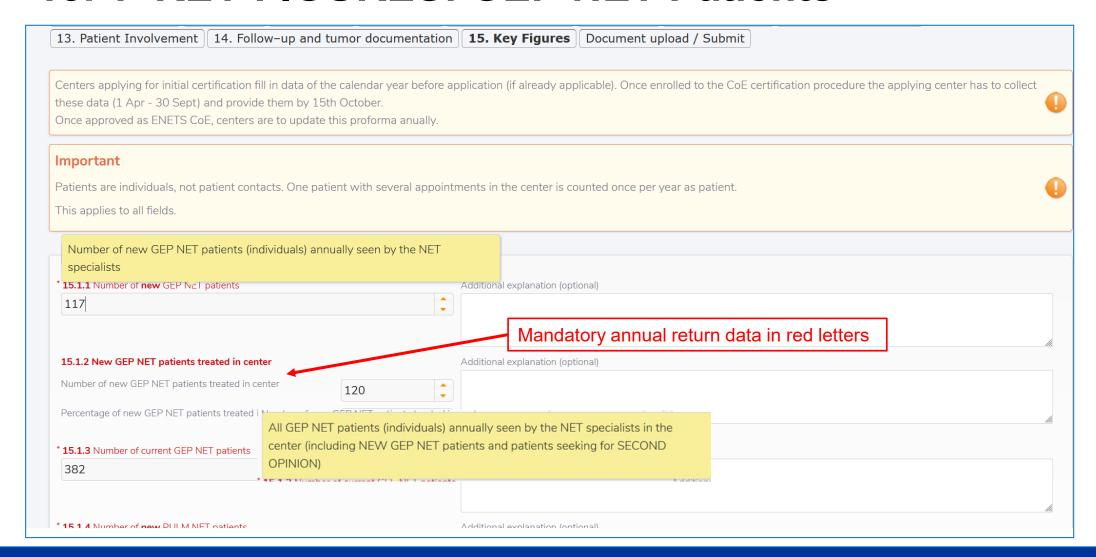


14. Follow-up and tumour documentation

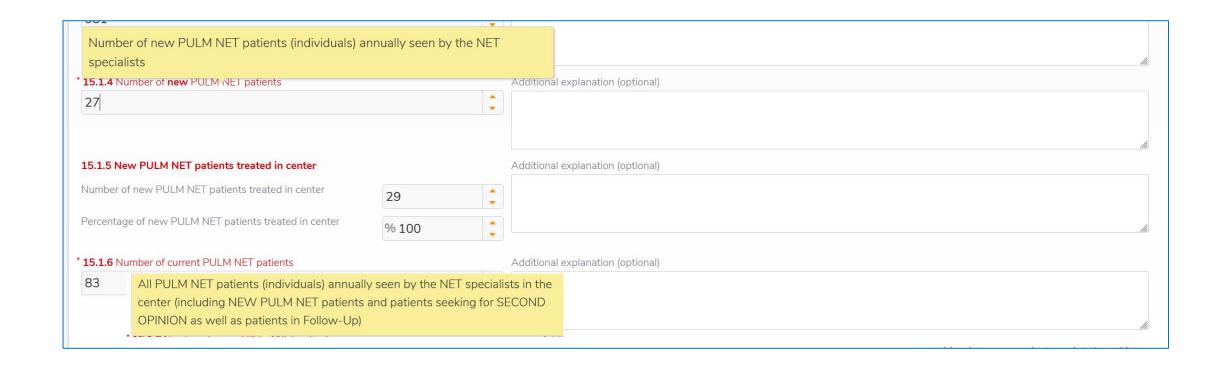
(no mouse - over- explanations in this template)

Additional explanation (options	al)	
<i>i</i> ii		fi.
Additional explanation (optional	al)	
Additional explanation (options		<i>[li.</i>
, datasta supranatan (epasin		
		,
	Additional explanation (options	Additional explanation (optional) Additional explanation (optional) Additional explanation (optional)

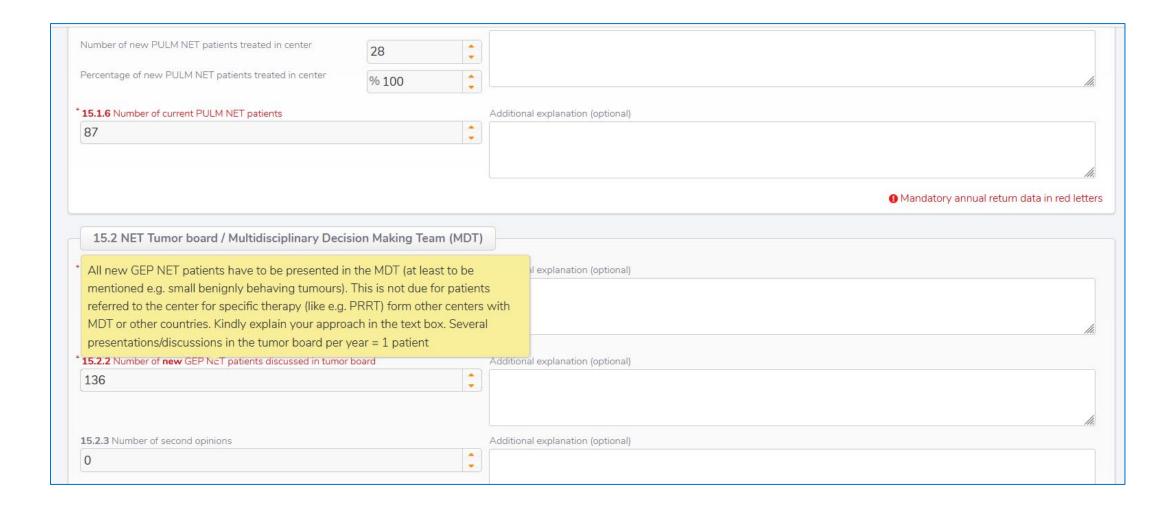
15. 1 KEY FIGURES: GEP NET Patients



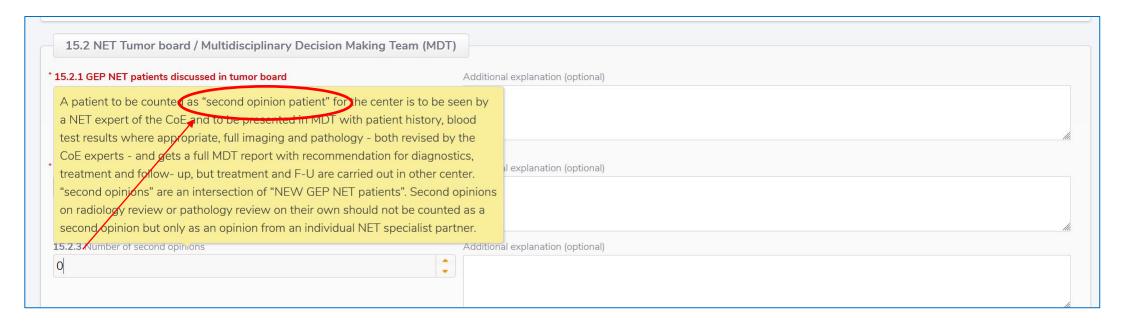
15.1 KEY FIGURES PULM NET Patients

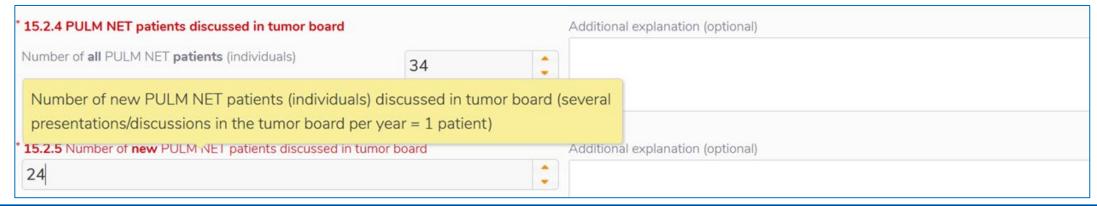


15.2 NET Tumour Board/ MDT

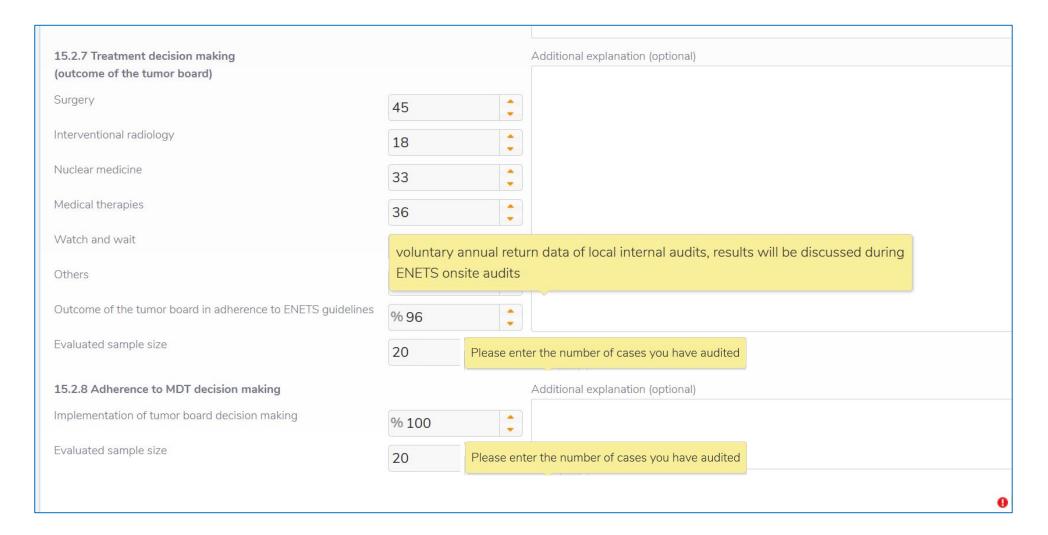


15.2 NET Tumour Board/ MDT

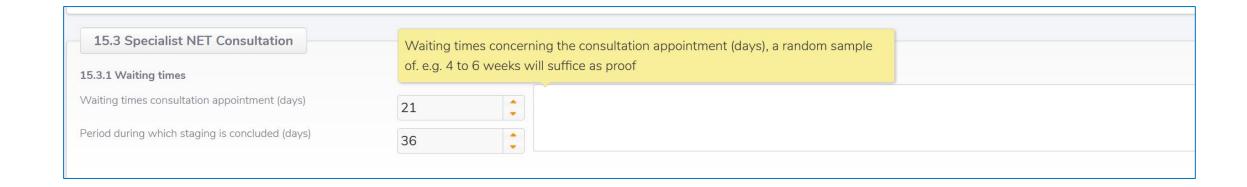




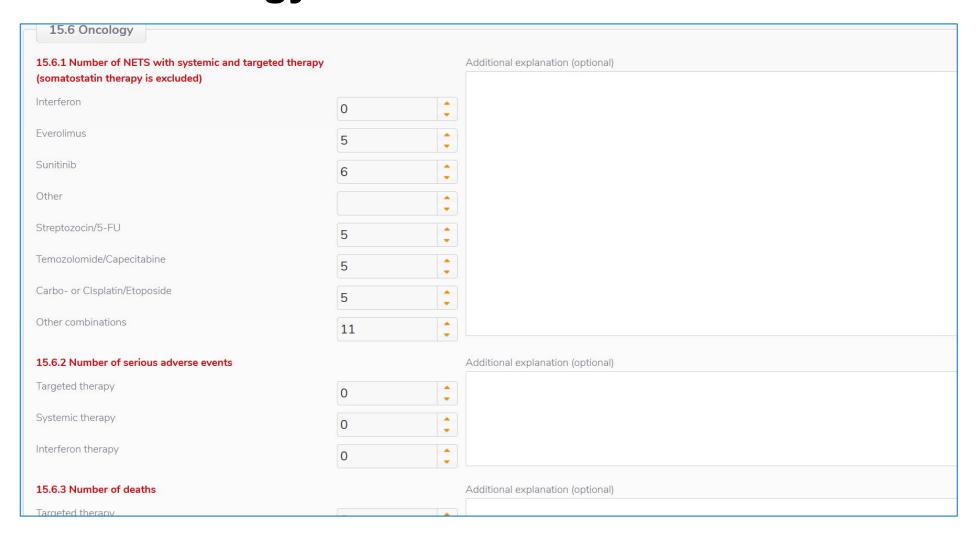
15.2 NET Tumour Board/ MDT



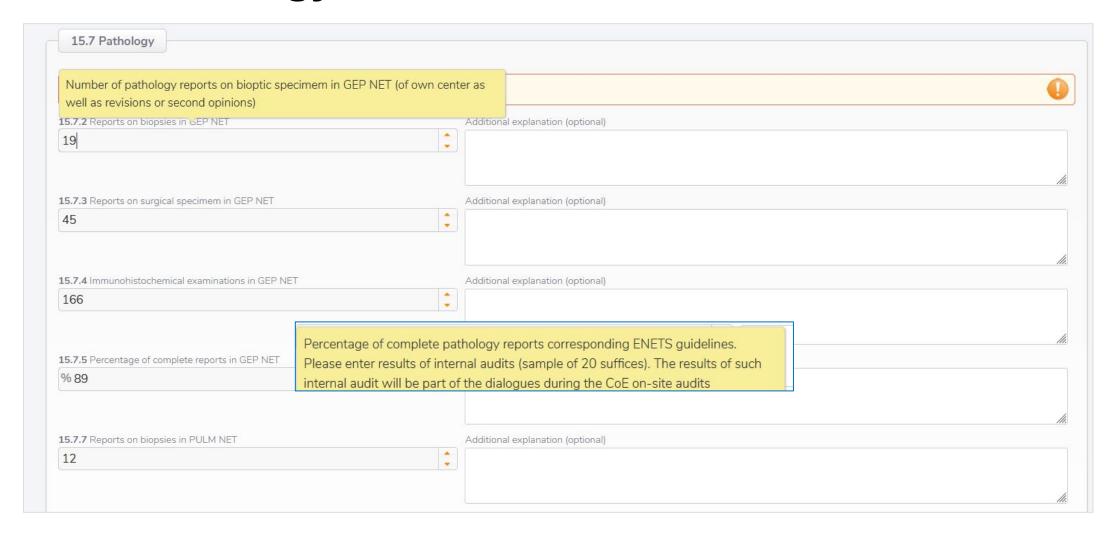
15.3 Specialist NET Consultation



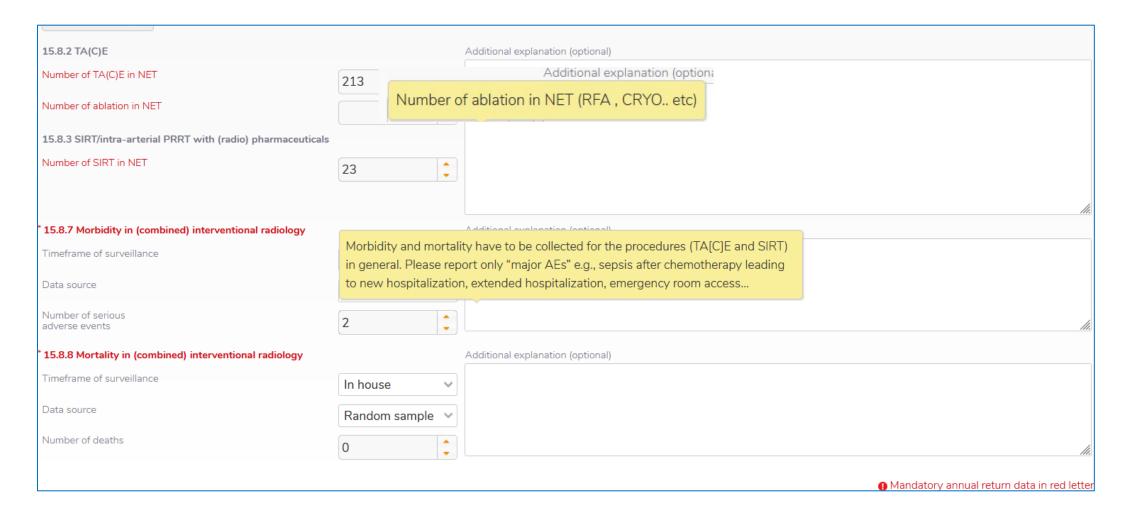
15.6 Oncology (no mouse - over- explanations in this template)



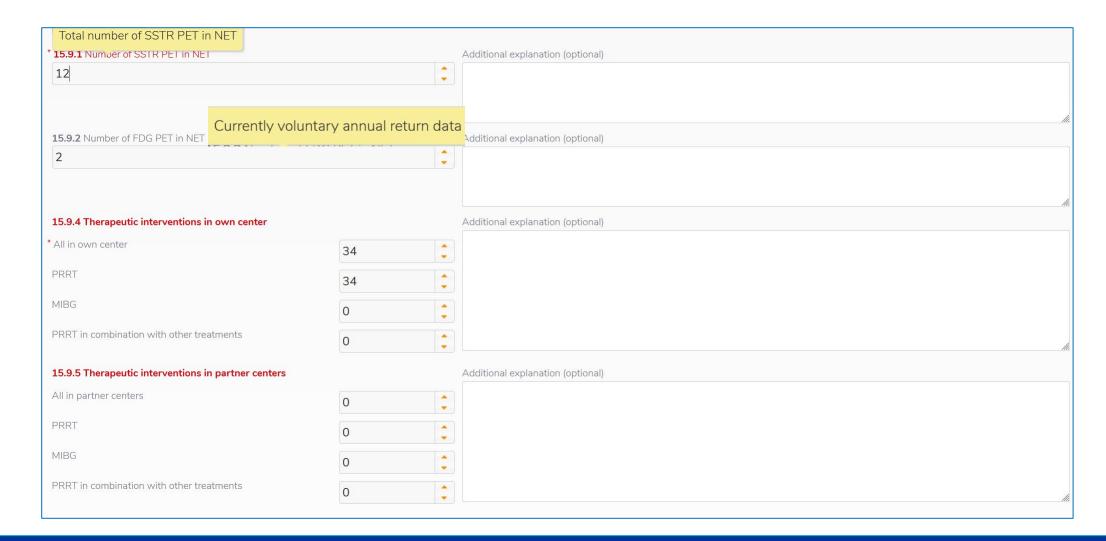
15.7 Pathology



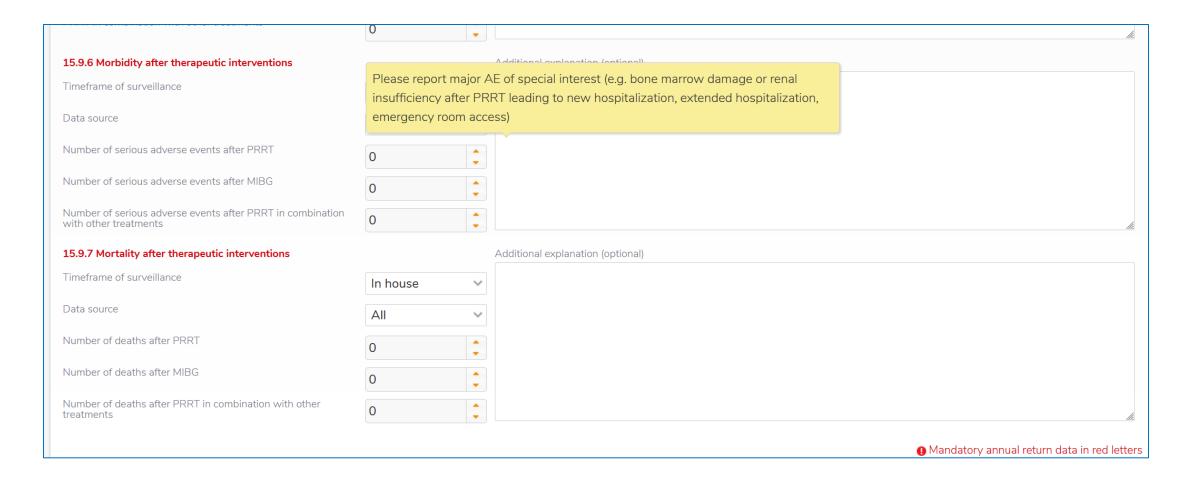
15.8 Radiology



15.9 Nuclear Medicine



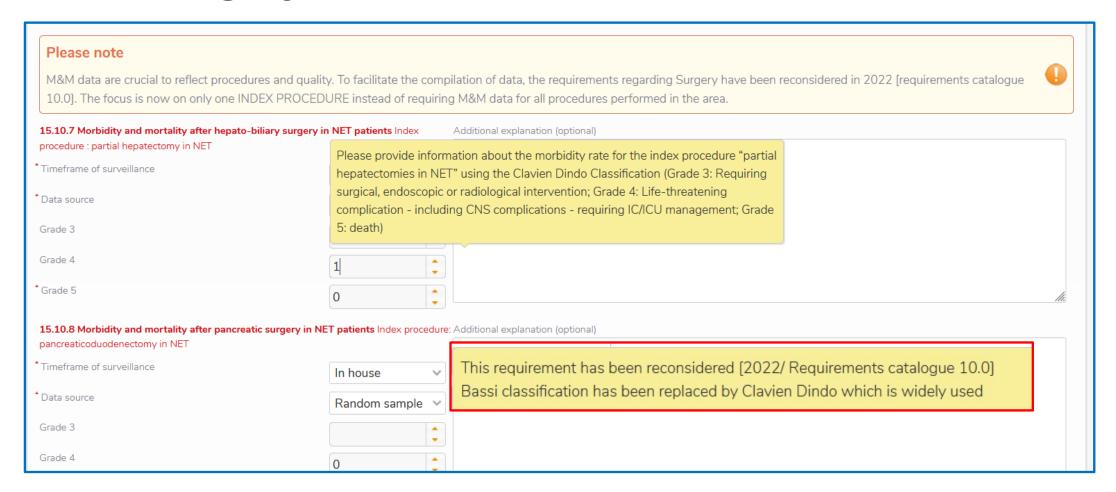
15.9 Nuclear Medicine



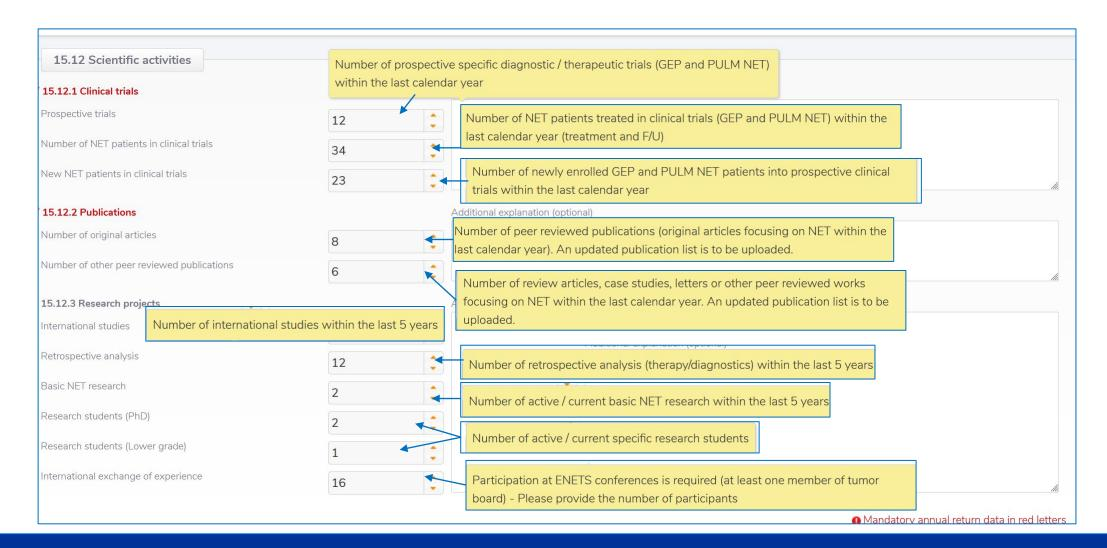
15.10 Surgery

				Mandatory annual return data in red letter
15.10 Surgery	focus of re	porting is n	been reconsidered [2022/ Requirements catalogue 10.0] The ow on NET interventions. However, it is recommended to performance volume voluntarily.	
15.10.1 Number of hepato-biliary surgeries in NET	and non-NE	ese data on	performance volume voluntarily.	
Partial hepatectomies	35	‡		
Radiofrequency assisted resection	33	•		
Other	6	\$		fit.
15.10.2 Number of hepato-biliary surgeries in GEP	NET		Additional explanation (optional)	
Partial hepatectomies	56	‡		
Radiofrequency assisted resection	23	\$		
Other	0	‡		fit.
15.10.3 Number of pancreatic surgeries in NET and	non-NET patients		Additional explanation (optional)	
Pancreatico duodenectomy	74	•		
Distal resection	35	‡		
Enucleation	6	‡		
Other	0	‡		Mi
15.10.4 Number of pancreatic surgeries in GEP NET	to.		Additional explanation (optional)	
Pancreatico duodenectomy	23	\$		
Distal resection	23	‡		
Enucleation	6	÷		
Other	0	-		

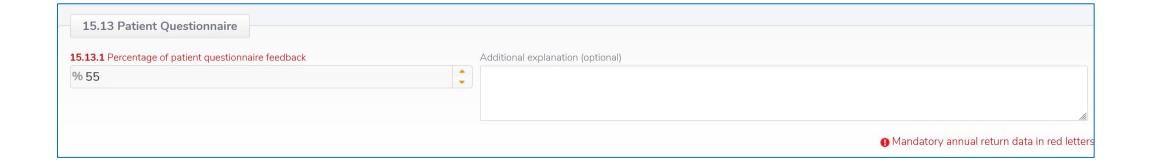
15.10 Surgery - M&M data - NEW: index procedure



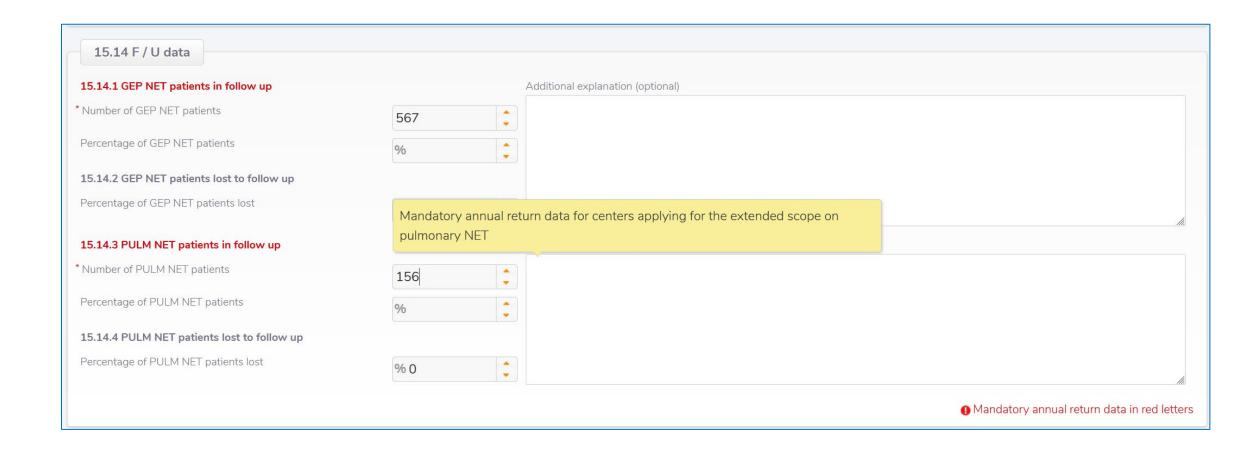
15.12 Scientific Activities



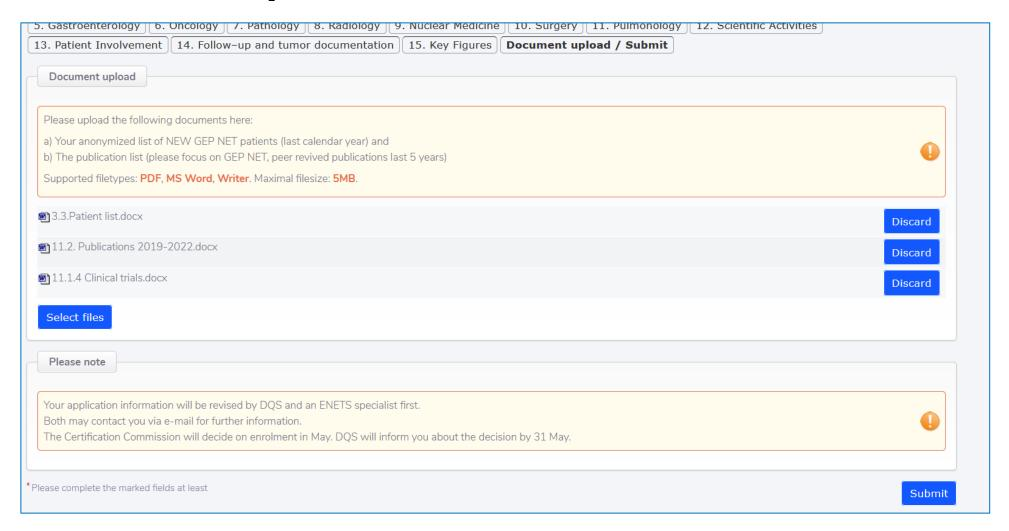
15.13 Patient Questionnaire (no mouse over text)



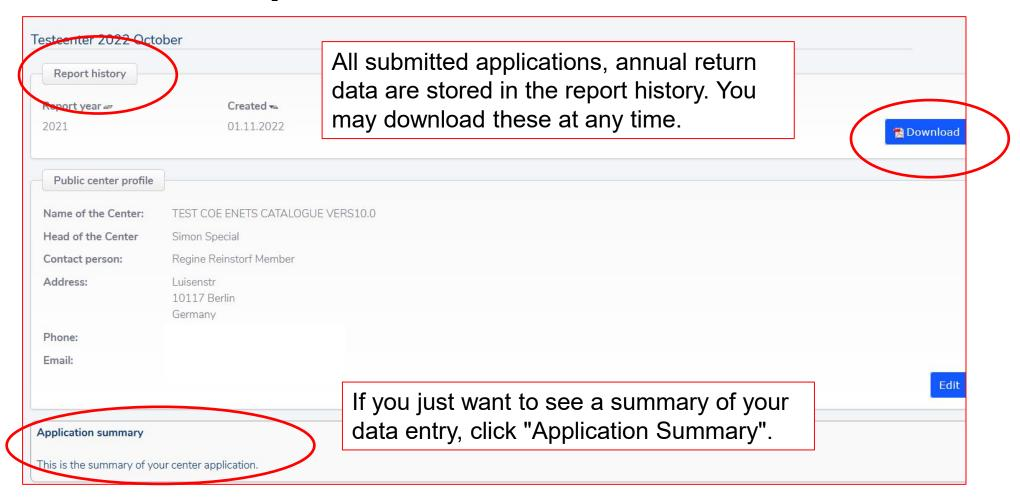
15.14 F/U data



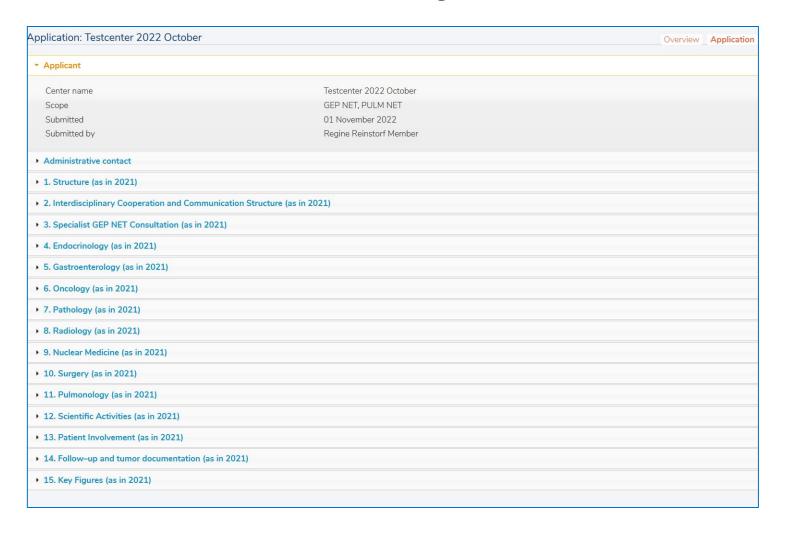
Document up-load / Submit



Document up-load / Submit



Application Summary



Here you find another overview on the information you have inserted into the e-Forms.

In case of any inconsistencies/up-dates you may send an e-mail to the ENETS office (info@enets.org) or ENETS Webmaster m.lelle@antwortinternet.com

They can help you to re-open the application.